#### **Criterion 4 - Infrastructure and Learning Resources**

4.4.1 Average percentage of expenditure incurred on maintenance of infrastructure (physical and academic support facilities) excluding salary component during the last five years(INR in Lakhs)

Sr.no	Year
1	Extract of Audited Income and expenditure 2015-2016
2	Extract of Audited Income and expenditure 2016-2017
3	Extract of Audited Income and expenditure 2017-2018
4	Extract of Audited Income and expenditure 2018-2019
5	Extract of Audited Income and expenditure 2019-2020

#### **RAJASTHANI SAMMELAN EDUCATION TRUST** GHANSHYAMDAS SARAF COLLEGE

#### INCOME & EXPENDITURE ACCOUNT FOR THE YEAR ENDED ON 31st MARCH, 2016

EXPENDITURE	SCH	31.03.2016	31.03.2015	INCOME	SCH	31.03.2016	31.03.2015
Expenditure on Objects - Education	c	4,10,44,890	3,76,20,086	Education Receipts	A	1,32,58,429	1,31,47,106
Establishment Expenses	D	67,45,378	60,46,232	Other Income	в	5,05,551	8,26,447
Infrastructure Charges		63,20,000	12,00,000	Grants from Govt of Maharashtra Salary Grant		4,03,08,705	2,66,60,667
Depreciation		3,29,043	4,58,784	Grant Income AISHE	11	-	10,000
				Interest on savings Bank A/c on Fixed Deposits on Non Salary Account		7,496 1,69,009 39,423	2,606 1,82,665 36,645
		2		Excess of Expenditure over income		1,50,698	44,58,966
TOTAL		5,44,39,311	4,53,25,102	TOTAL		5,44,39,311	4,53,25,102

As Per Our Annexed Report Shankarlal Jain & Associates LLP **Chartered** Accountants

MUMBAI

DATE: 30/08/2016

61

For RAJASTHANI SAMMELAN EDUCATION TRUST

lu Le Trustee 7 President S.L.Agrawal Partner INGINEER BUILDING. M.No. 72184 HA PRINCESS STREET. MSA-400 002 elle a men 1015-0-42005

Hon.Secretary

#### RAJASTHANI SAMMELAN EDUCATION TRUST

#### GHANSHYAMDAS SARAF COLLEGE

#### SCHEDULES FORMING PART OF THE BALANCE SHEET AS ON 31st MARCH, 2016

EDUCATION RECEIPTS - Schedule - A	31.03.2016	31.03.2015
Admission Forms Fees	8,66,849	7,66,900
Admission Processing Fees	5,15,000	4,92,200
Tution Fees	36,92,800	40,14,800
Other Fees	1 Statistics	2028 (ALK 824)
Alunini Membership Fees	63,825	61,525
Computer Fees ( Unaided Subject )	1,41,100	71,400
Development Fees	12,34,000	12,30,500
Direct & Indirect Unaided Subjects Fees	2,35,200	2,29,800
Examination Fees	28,55,650	28,02,200
Gymkhana Fees	9,87,200	9,84,400
Identity Cards	42,978	1,23,050
Library Fees	4,93,600	4,92,200
Magazine Fees	2,46,800	2,46,100
Marksheet Fees	1,72,500	1,69,500
Orientation Workshop Fees	1,21,100	· · · · · · · · · · · · · · · · · · ·
Other Fees	7,19,000	6,15,250
Utility Fees	6,17,000	6,15,250
Uni.Exam/Convocation & Form Fees		63,530
Misce, Receipts	53,827	1,68,501
	1,32,58,429	1,31,47,106
OTHER INCOME - Schedule - B		
Admission Cancelled Charges	89,087	56,138
CBSE-Jee Exam	57,200	
Miscellaneous Fees	3,23,299	2,00,970
Mis. Income	35,823	32,389
Library & Caution Deposit w/back		3,20,450
Sundry Balance w/back	142	2,16,500
SULTION THE	5.05.551	8,26,447



27





# GHANSHYAMDAS SARAF COLLEGE

# SCHEDULES FORMING PART OF THE BALANCE SHEET AS ON 31st MARCH, 2016

EXPENSES ON EDUCATION - Schedule - C	31.03.2016	31.03.2015
Admission Forms & Prospectus	1,74,075	1,89,000
Affiliation Fees	. 18,000	28,00Q
Adult Education Expenses	6,148	11,900
Contractual Provident Fund	- 0,140	1,40,595
College Day	<u></u>	1,79,819
CBSE-Jee Exam	( 50.000	51,000
Examination Expenses	✓ 50,000	14,66,590
Extra Curricular Activity	4,66,707	1,78,322
Membership Fees	24,675	29,225
Magazine Exp	24,010	2,14,935
Library Journals	14,676	14,941
NC0	2001201352	37,453
Prize Exp.	22,233	93,535
Salary & Allowances ( Non Teaching Staff )	58,09,701	57,35,105
Salary & Allowarices (Teaching Staff) - Q Y O	2,67,76,872	2,37,13,942
Salary & Allowances (Temporary Staff ) 31	53,00,097	50,98,559
Sports & Gymkhana	0 4,41,328	3,35,639
Prize Exp. Salary & Allowances (Non Teaching Staff) Salary & Allowances (Teaching Staff) Salary & Allowances (Temporary Staff) Salary & Allowances (Temporary Staff) Sports & Gymkhana UGC Remedial / Workshop / Seminar Exp. 3158	2,09,033	1,01,526
3150	4,10,44,890	3,76,20,086

4,32,894 32,347 8,217 2,613 46,416 2,17,333 12,999	8,89,120 80,000 22,148 34,388
32,347 8,217 2,613 46,416 -2,17,333	80,000 22,148
8,217 2,613 46,416 - 2,17,333	22,148
2,613 46,416 2,17,333	•
46,416	34,388
2,17,333	54,500
16,000	135
	24,620
> 5,01,374	3,19,262
	37,351
	274
	11,69,932
14.02572510E	20,291
	34,660
	3,18,680
	3,02,836
	19,161
	Constanting of
	16,45,420
	7,49,458
1,03,597	1,75,976
•	8,177
33,999	40,186
51,758	70,750
	59,617
1,42,548	23,925
67,45,378	60,46,232
67,45,378	60,46,23
MUMBAI	-400 002 L
	42,540 2,738 11,60,308 15,748 42,212 4,01,065 8,97,360 73,229 67,063 15,93,312 8,63,714 1,03,597 33,999 51,758 1,42,548 67,45,378

UNINITALITATIONS	JUNU	VULLEVE

#### E" - NOTES TO ACCOUNTS:

# Method of Accounting and Revenue Recognition :

The accounts have been prepared on accrual basis, subject to the following;

- a) Students fees received for the academic year i.e. June to May have been accounted as income of the financial year, as per past practice.
- b) The liability in respect of gratuity, bonus and leave encashment payable to staff is accounted on payment basis. Liability on the basis of acturial as prescribed in AS-15 issued by ICAI is unascertained.

#### Fixed Assets : 2.

- Fixed Assets are generally stated at cost of acquisition, less the grants received and accumulated depreciation. a)
- b) UGC grant of Rs.2.40 lakhs received during the year (upto previous year Rs.59.49 lakhs) Rs.10 lakhs has been returned back due to unutilized. Utilized grant has not been reduced from the respective fixed assets for want of details.

#### 3. Depreciation :

2

Depreciation on fixed assets have been provided on written down value at the rates prescribed under the Income Tax Rules, 1962.

- Excess of expenditure over income of earlier year has been transferred to income & Expenditure account of HO. 4.
- 5. Infrastructure charge of Rs.63.20 Lakhs has been recovered by H.O. as per decision taken by Managing Committee.
- 6. Rajasthani Sammelan (H.O.) has recovered common expenses of Rs.29.78 lakhs incurred by it, on the basis of space occupied and revenue earned. Same has been shown as expenses under respective head.
  - 7. Figures of previous year have been regrouped, reclassified and rearranged, wherever necessary, to confirm to the figures of current year.

As Per our Annexed Report Shankarlal Jain & Associates LLP Chartered Accountants

9 Yau

S.L.Agrawal Partner

M.no.72184

MUMBAI DATE: 30.08.2016

JAIN & ASSOC 12, ENGINEER BUILDING 265. PRINCESS STREET, UUMBAI-400 002. ERED ACCO 15.50 405

SF COMM

#### FOR RAJASTHANI SAMMELAN EDUCATION TRUST

President :

Trustee :

Hon.Secreta

Treasurer

# INCOME & EXPENDITURE ACCOUNT FOR THE YEAR ENDED ON 31st, MARCH, 2016

_				INCOME	SCH	31.3.2016	31.3.2015
EXPENDITURE	SCH	31.03.2016	31.03.2015	INCOME			3,51,73,752
Expenditure on Objects - Education	c	1,59,87,842	1,43,96,725	Education Receipts		3,78,82,076 4,23,759	2,99,388
Establishment Expenses	D	43,40,222	33,87,741	Other Income	В	4,20,100	
Infrastructure Charges	-	1,65,00,000	1,50,00,000	1 1 1 1 1 1 1 1 1 1 1 1 1 1 1 1 1 1 1		25,248	24,412
Depreciation		3,74,367	5,85,118	on savings Bank A/c on Fixed Deposits		2,10,890	1,68,973
Excess of Income over Expenditure		13,39,542	22,96,941			3,85,41,973	3,56,66,525
TOTAL		3,85,41,973	3,56,66,525	For RAJASTHAN			

As Per Our Annexed Report Shankarlal Jain & Associates LLP Chartered Accountants

C

MUMBAI DATE : 30/08/2016

S.L.Agrawal Partner M.No. 72184

IN

JAIN & ASSO ENGINEER BUILDING 285, POINCESS STREET. 1341-450 507



Trustee '

Hon.Secretary

SCH

5

## SCHEDULES FORMING PART OF THE BALANCE SHEET AS ON 31st MARCH, 2018

r

2

7

7

P

7

2

7

P

2

2

P

2

2

2

2

P

Þ

1

1 >

1

1 ;

1,

1

•

2

2

2

EDUCATION RECEIPTS - Schedule - A	31.03.2016	31.03.2015
Admission Forms Fees	1,72,700	1,71,40
Admission Processing Fees	4,79,320	4,29,80
Computer Fees	25,77,500	21,79,000
Extra Curricular Activities Fees	5,43,750	4,86,78
Tution Fees	2,32,23,725	2,16,03,000
Other Fees	2,32,23,723	2,10,03,00
Alunini Membership Fees	55,450	52,72
Convocation		1,13,500
Development Fees	1,71,750	10,40,500
E - Connectivity	10,87,500 30,140	49,54
Enrolment Fees	30,140	1
Examination Fees	00.05.000	1,58,36
Freeship Student Income	26,85,323	23,60,03
Group Insurance Fees	7,02,870	4,58,81
Gymkhana Fees	99,810	94,90
Identity Cards	7,36,920	7,05,740
Industrial Visit Fees	1,10,900	1,05,450
Laboratory Fees	1,82,000	1,81,500
Library Fees	26,64,000 14,35,900	25,65,000
Magnzine Fees	2,17,500	13,35,300
Project Fees	1,49,250	2,08,100
University Sports & Cultural Activities	12.018	2,19,330
Utility Fees	5,43,750	11,766 5,20,250
Mis.Flaceipt	-	1,22,960
	3,78,82,076	3,51,73,752
OTHER INCOME - Schedule - B		
Administra Concerna a co	· ·	
Admission Cancelled Charges	2,59,944	1,86,014
Other Fees	1,52,115	90,480
Mis. Income	11,700	22,89
	4,23,759	2,99,38





# SCHEDULES FORMING PART OF THE BALANCE SHEET AS ON 31st MARCH, 2016

EXPENSES ON EDUCATION - Schedule - C	1,00,000	1,12,000
rollallan Foon	4 000 0000	1 12 000 1
	1,00,000	1,48,940
filiation Fees	1.00	12,54,348
nrolment Fees	14,12,166	12,04,040
xamination Expenses	4,24,004	22.000
xtra Curricular Activities	21,984	22,000
Ionorarium to Guest Lecturers	93,156	88,662
nsurance Charges ( Students )	42,549	34,630
ibrary Journals	14,400	5,320
Orientation Course Expenses		1,40,652
and the second	1,36,64,795	1,24,79,348
Salary & Allowances	2,14,788	1,10,825
Student Welfare Expenses	2,14,700	
Provident Fund Salary & Allowances Student Welfare Expenses	1 50 07 042	1,43,96,725
	1,59,87,842	114010011
P		
ESTABLISHMENT EXPENSES - Schedule - D		
2013 - 22	7,32,535	3,28,347
Advertisement Expenses	89,098	80,000
Internal Audit Fees	1,875	40,274
Bank Charges	9,724	
Bank Overdraft Interest		
Car Valet Parking Expenses	35,805	
Computer Expenses	2,77,969	-
Conveyance Expenses	16,223	21,376
Electricity Expenses	11,32,811	11,25,415
E-Connectivity Charges		21,110
Function Expenses	1,71,500	90,264
Internet Charges	42,540	37,348
News Paper	21,564	19,298
Postage & Courier	1,05,464	55,803
Printing & Stationery	6,02,830	
Refreshment Expenses	94,741	1,23,442
Repairs & Maintenance	1,84,722	
Security Charges		1,91,897
	1.038	19,552
Software Expenses	2,85,358	5,12,683
Website Expenses	3,92,636	•
Mis. Expenses	1,07,790	1,41,471
Telephone Charges	33,999	40,184
5.40	12 10 000	
	43,40,222	33,87,741
arm E	NL JAIN &	
STATUS SAMMELAN FOR THE SAME	ALL CONTRACTOR	APUS
A A A A A A A A A A A A A A A A A A A	UMBAI-400 002	1-1-
MALAD (WEST) MUMBAI-400064	35	in and a start
		1 11 1
ACTION COTTER OF NO. 2	ACCOUNTAN	SARI CONTESE

# GHANSHYAMDAS SARAF COLLEGE - SELF -FINANCE

1	SCH -	"E" - NOTES TO ACCOUNTS:
	1.	Method of Accounting and Revenue Recognition :

The accounts have been prepared on accrual basis, subject to the following;

- a) Students fees received for the academic year i.e. June to May have been accounted as income of the financial year, as per past practice.
- b) The liability in respect of gratuity, bonus and leave encashment payable to staff is accounted on payment basis. Liability on the basis of acturial as prescribed in AS-15 issued by ICAI is unascertained.
- 2. Fixed Assets :

Fixed Assets are generally stated at cost of acquisition, less accumulated depreciation.

#### 3. Depreciation :

Depreciation on fixed assets have been provided on written down value at the rates prescribed under the Income Tax Rules, 1962.

- Infrastructure charge of Rs. 1.65 Crore has been recovered by H.O. as per decision taken by Managing Committee.
- Rajasthani Sammelan (H.O.) has recovered common expenses of Rs.60.81 lakhs incurred by it on the basis of space occupied and revenue earned. Same has been shown as expenses under respective head.
- 6. Excess of income over expenditure of earlier year has been transferred to Income & Expenditure account of HO.
- Figures of previous year have been regrouped, reclassified and rearranged, wherever necessary, to confirm to the figures of current year.

FOR RAJASTHANI SAMMELAN EDUCATION As Per our Annexed Report TRUST Shankarlal Jain & Associates LLP Chartered Accountants President : 12, ENGINEER 304, LING, Trustee 265, PRINCESS STREET, Agrawal MUMBAI-400 002. Partner Hon.Secreta M.no.72184 ACCO RED MUMBAI DATE: 30.08.2016 Treasurer : 04L13 (0557) 10.14-00066 AF (BL) TA

# GHANSHYAMDAS SARAF COLLEGE

## INCOME & EXPENDITURE ACCOUNT FOR THE YEAR ENDED ON 31st MARCH, 2017

EXPENDITURE	SCH	31,03,2017	31.03.2016	INCOME	SCH	31.03.2017	31.03.2016
Expenditure on Objects - Education	c	45,834,611	41,546,264	Education Receipts	A	14,937,283	13,258,429
Establishment Expenses	D	6,364,172	6,244,004	Other Income	в	355,494	505,409
nfrastructure Charges		6,952,000	6,320,000	Grants from Govt of Maharashtra Salary Grant		37,563,861	40,308,705
Depreciation		304,071	329,043	Other Grants		3,776,600	Q
Sundry Balance W/off		110,340	•	Interest on savings Bank A/c on Fixed Deposits on Non Salary Account		13,898 219,834 286	7,496 169,009 39,423
				Sundry Balance W/back		34,819	142
				Excess of Expenditure over Income		2,663,319	150,690
TOTAL		59,565,394	54,439,311	TOTAL		59,565,394	54,439,31

SCH - 'E'- Significant Accounting policies and notes to Accounts annexed herein

For RAJASTHANI SAMMELAN EDUCATION TRUST As Per Our Annexed Report Shankarlal Jain & Associates LLP **Chartered** Accountants -Hon.Secretary Treasurer Trustee President S.L.Agrawal Partner Mumbai M.No.72184 Date : 29.04.2017 2, ENGINEER BUILDING 265. PRINCESS STREET, AI-403 002

# BAJASTHANI SAMMELAN EDUCATION TRUST

## SCHEDULE OF FIXED ASSETS FORMING PART OF THE BALANCE SHEET AS ON 31st MARCH, 2017

PARTICULARS				GROSS BLOC	ĸ	1		DEPRE	CIATION		NETB	LOCK
	*	AS ON 01.04.2016	ADDITION		DEDUCTION	TOTAL	UP TO LAST	PROVIDED	DEDUCTION	TOTAL	AS ON	AS ON
	$\square$		BEFORE 01.10.2016	AFTER 30.09.2016	YEAR	`	YEAR	FOR	ON A/C OF SALE		31.03.2017	31.03.2016
Computer Set	60	1,372,838		42,500		1,415,338	1,366,777	16,387		1,383,164	32,174	
ERP Soltware	60	135,000	× .	¥.)	1.00	135,000	133,618	829		111112	1. 1. 1. 1. 1. 1. 1. 1. 1. 1. 1. 1. 1. 1	6,061
Library Books	60	3,682,861	17,084	157,466		3,857,411	3,556,861	C. State		134,447	553	1,382
Laplop ( Compaq )	60	98,700		1.000		Sector Sector		133,090		3,689,951	167,459	126,000
Book Bank	15	75,506				98,700	84,402	8,579	•	92,981	5,719	14,298
Air Conditioner	15	1.1.1.1.1.1.1.1.1			-	75,905	42,040	5,080		47,120	28,786	33,866
Camera-C'mount		211,529				211,529	171,043	6,073		177,116	34,413	40,486
Cyclostyle Machine	15	22,250			÷	22,250	12,378	1,481		13,859	8,391	9,672
	15	42,875				42,875	41,405	220		41,626		12393
Equipments	15	330,113	13,750		-	343,863	142,297	30,235			1,249	1,470
Fax Machine	15	23,500				23,500				172,532	171,331	187,816
Overhead Projector	15	129,776					22,684	122		22,806	694	816
Printer	15	62,940		1000	·	129,776	38,083	6,254		94,337	35,439	41,693
Television	15	8,000	8	16,500		79,440	40,520	4,601		45,120	34,319	22,420
Typewriter					*	8,000	6,147	278		6,425	1,575	1000
Fumiture & Fatures	15	28,420	- 1		-	28,420	28,208	32		28,240	1000	1,853
	10	3,248,608			-	3,248,608	2,470,591	77,802	2.4	1000 A 2000 A	180	212
Electrical Fittings	10	21,600				21,600	8,845		- 1	2,548,393	700,214	778,017
				20X 8 42	100		0,043	1,275		10,121	11,479	12,755







## RAJASTHANI SAMMELAN EDUCATION TRUST GHANSHYAMDAS SARAF COLLEGE

-NOTES T

Metho

# SCHEDULES FORMING PART OF THE BALANCE SHEET AS ON 31st MARCH, 2017

EXPENSES ON EDUCATION - Schedule - C	31.03.2017	31.03.2016
28 0 1		
Admission Forms & Prospectus	476,781	174,075
Affiliation Fees Not Matuh	* (22,500)	18,000
CILLORISES C	and the second sec	70,824
E-connectivity Expenses		
Evenies / Function Expenses Net Ma La	1.2 4 1 1 2 1 2 1 2 1 2 1 2 1 2 1 2 1 2 1	\$ 501,374
Extended Expenses		1,700,860
Membership 5	the second se	466,707
Magazina Euro		24,675
	2020222011221	24,010
Prize Expenses	A 105/00 2002 11	30,487
Salary & Allowerson Cit T		. 22,233
	(8 294 327	5,809,701
Salary & Allowances (Teaching Staff)		
		26,776,872
UGC Remedial / Manual		5,300,097
vvorkshop / Seminar Exp.		441,328
510(839	1,000	209,033
5103 - 1	45,834,811	41,546,264
ESTABLISHMENT EXPENSES		
EAPENSES - Schedule - D	31.03.2017	31.03.2016
Advertisement Expenses		
The al Audit Fees		432,894
harges		32,347
Const CO Interest		. 8,217
Fravelling Expenses		- 2,613
Denses	23,735	46,416
Land John Linking Charges		217,333
C anses		. 12,999
Electricity Courses		42,540
New Paper		2,738
Postane	34 203	1,160,308
Printing & Staffagan	24 851	15,746
Professional / Consultance F	297.578	. 42,212
Staff Welfara Expanses	1,263,558	401,065
Housekeeping Chames	67,137	897,360
Repairs & Maintenance	1,087,463	73,229
Security Charges		67,063
Software Expenses		1,593,312
Telephone Charges		863,714
Mis. Expenses		103,597
Website Expenses	75,021	33,999
	250,997	51,758 142,546
		196.390
·	6,364,172	6,244,004
	E-Connectivity Expenses E-connectivity Expenses Events / Function Expenses Extra Curricular Activity Membership Fees Magazine Exp NSS and NCC Expenses Prize Exp, Salary & Allowances (Non Teaching Staff) Salary & Allowances (Teaching Staff) Salary & Allowances (Teaching Staff) Salary & Allowances (Temporary Staff) Sports & Gymkhana UGC Remedial / Workshop / Seminar Exp. Salor & Construction ESTABLISHMENT EXPENSES - Schedule - D Advertisement Expenses Internal Audit Fees Soft O Interest Companie & Travelling Expenses Salor O Interest Companie & Travelling Expenses Salor O Interest Companie & Travelling Expenses Salor O Interest Companies Salor O Interest Salor O Inter	Biologic expenses       325,092         E-Connectivity Expenses       25,370         Events / Function Expenses // Et marking       685,388         Extra Curricular Activity       685,388         Extra Curricular Activity       685,388         Magazine Exp       25,775         NSS and NCC Expenses       247,970         Salary & Allowances ( Non Teaching Staff )       25,499         Salary & Allowances ( Temporary Staff )       68,294,327         Sports & Gymkhana       25,109         UGC Remedial / Workshop / Seminar Exp.       391,301         J.OS & S       1,000         Soft D- Interest       1,033         Commone & Travelling Expenses       10,895         Internal Audit Fees       10,895         Commone & Travelling Expenses       1,033         Internal Audit Fees       10,895         Commone & Travelling Expenses       1,033         Internal Audit Fees       37,609         Internal Audit Fees       37,609         Internal Audit Fees       1,033         Internal

#### GHANSHYAMDAS SARAF COLLEGE

#### NOTES TO ACCOUNTS:

# Method of Accounting and Revenue Recognition :

The accounts have been prepared on accrual basis, subject to the following;

- a) Students fees received for the academic year i.e. June to May have been accounted as income of the financial year, as per past practice.
- b) The liability in respect of gratuity, bonus and leave encashment payable to staff is accounted on payment basis. Liability on the basis of acturial as prescribed in AS-15 issued by ICAI is unascertained.

#### Fixed Assets : 2.

- Fixed Assets are generally stated at cost of acquisition, less the grants received and accumulated depreciation. a)
- UGC grant of Rs.NIL received during the year (upto previous year Rs.51.87 lakhs),Out of this Rs.41.36 lakhs has b) been utilized. Hence adjusted.

#### 3. Deperciation :

F./

Depreciation on fixed assets have been provided on written down value at the rates prescribed under the Income Tax Rules, 1962.

Excess of expenditure over income of earlier year has been transferred to Income & Expenditure account of HO.

- 5. Infrastructure charge of Rs.69.52 Lakhs has been recovered by H.O. as per decision taken by Managing Committee.
- Rajasthani Sammelan (H.O.) has recovered common expenses of Rs.28.88 lakhs incurred by it, on the basis of space occupied and revenue earned. Same has been shown as expenses under respective head.
- Figures of previous year have been regrouped, reclassified and rearranged, wherever necessary, to confirm to the figures of current year.

Per our Annexed Report Shankarlal Jain & Associates LLP artered Accountants

5.\_.Agrawal Partner M.no.72184

5.1

1.1

101

1.2

12.2

1.7

MUMBAI G .FE: 29.04.2017



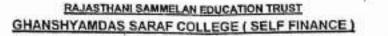


TRUST President : Trustee

FOR RAJASTHANI SAMMELAN EDUCATION

Hon.Secreta

Treasurer



#### INCOME & EXPENDITURE ACCOUNT FOR THE YEAR ENDED ON 31st MARCH, 2017


EXPENDITURE	SCH	31.03.2017	31.03.2016	INCOME	SCH	31.03.2017	31.3.2016
Expenditure on Objects - Education	c	22,333,036	16,159,342	Education Receipts		43,575,560	37,882,076
Establishment Expenses	D	4,025,328	4,168,722	Other Income	в	675,858	423,759
Infrastructure Charges Depreciation		18,150,000 397,014	16,500,000 374,367	Interest Income on savings Bank Alc on Fixed Deposits Sundry Balance written back		13,077 203,451 60,311	25,248 210,890 -
Excess of Income over Expenditure			1,339,542	Excess of Expenditure over Income		369,121	•
TOTAL		44,905,378	38,541,973	TOTAL	-	44,905,378	38,541,973

SCH - 'E'- Significant Accounting policies and notes to Accounts annexed herein

<u>As Per Our Annexed Report</u> Shankarlal Jain & Associates LLP Chartered Accountants

Mumbai Date : 29.04.2017

S.L.Agrawal Partner M.No.72184



#### For RAJASTHANI SAMMELAN EDUCATION TRUST

President Trustee '

Hon.Secretary

Treasure



# SCHEDULES FORMING PART OF THE BALANCE SHEET AS ON 31st MARCH, 2017

EDUCATION RECEIPTS - Schedule - A	31.03.2017	31.03.2016
Admission Forms Fees	151 200	
Admission Processing Fees	151,300	172,700
Computer Fees	503,540	479,320
Extra Curricular Activities Fees	2,846,500	2,577,500
Tution Fees	787,045	543,750
Other Fees	25,249,000	23,223,725
Alunini Membership Fees	59,225	55,450
Development Fees	1,184,500	1,087,500
Examination Fees	4,216,550	2,685,323
Gymkhana Fees	947,600	736,920
Identity Cards	118,450	110,900
Industrial Visit Fees	204,500	182,000
Laboratory Fees	2,867,000	2,664,000
Library Fees	1,583,800	1,435,900
Magazine Fees	236,900	217,500
Project Fees	313,185	149,250
Registration Fees	213,675	140,200
Utility Fees	593,690	543,750
MIs.Receipt	1,499,100	1,016,588
	43,575,560	37,882,076
OTHER INCOME - Schedule - B		
Admission Cancelled Charges	224,592	259,944
Other Fees	451,266	163,815
	675,858	423,75



-(\_)

5.1

1 1

6.1

41

1.1

1.7





# GHANSHYAMDAS SARAF COLLEGE (SELF FINANCE)

# SCHEDULES FORMING PART OF THE BALANCE SHEET AS ON 31ST MARCH, 2017

	31.03.2017	31.03.2016
EXPENSES ON EDUCATION - Schedule - C	31.03.2017	
	FOF 500	100,00
Affiliation Fees Not Much	535.530	-1,412,16
Examination Expenses	2,318,621	424.00
Extra Curricular Activities	24,183	171,50
Event / Function Expenses Not marching	372,192	21,98
Honorarium to Guest Lecturers	31,000	
Insurance Charges ( Students )	101,129	93,15
Library Journals	-	42,54
Orientation Course Expenses		14,40
Professional Fees (Visiting Faculties)	2,341,887	3,405,25
Registration Fees	214,500	
Salary & Allowances	16,212,488	10,259,539
Student Expenses	181,506	214,788
Student Expenses	22,333,036	16,159,342
ESTABLISHMENT EXPENSES - Schedule - D		
Advertisement Expenses	751,247	732,535
Internal Audit Fees	217,834	89,098
Bank Charges	4,728	1,875
Bank Overdraft Interest	22,858	9,724
Car Valet Farking Expenses	53,356	35,805
Computer Expenses	299,371	277,969
Conveyance Expenses	6,706	16,223
Electricity Expenses	925,262	1,132,811
Finance Charges	128,907	.,
Internet Charges	-37,609	42,540
News Paper	41,057	21,564
Postage & Courier	<ul> <li>Compared and the second se</li></ul>	105,464
Printing & Stationery	238,438	602,830
Staff Welfare Expenses	137,661	94,741
Repairs & Maintenance	108,225	184,722
Software Expenses	- 211,827	285,358
Website Expenses	. 711,227	392,636
Mis. Expenses	23,651	108,828
Telephone Charges	37,631	33,999
	4,025,328	4,168,722



1 .

1 1

1 1

1.3

4.3

1 1

1)

1 1

生 丘

4 1

1 1

1

2. 1

3

1 1





0

-

- NO

14.1

#### GHANSHYAMDAS SARAF COLLEGE - SELF -FINANCE

#### - "E" - NOTES TO ACCOUNTS:

K D

1. 2

4.000

11.1

Method of Accounting and Revenue Recognition : The accounts have been prepared on accrual basis, subject to the following; a) Students fees received for the academic year i.e. June to May have been accounted as income of the financial year, as per past practice. b) The liability in respect of gratuity, bonus and leave encashment payable to staff is accounted on payment basis. Liability on the basis of acturial as prescribed in AS-15 issued by ICAI is unascertained. 2. Fixed Assets : Fixed Assets are generally stated at cost of acquisition, less accumulated depreciation. Depreciation : 3. Depreciation on fixed assets have been provided on written down value at the rates prescribed under the Income Tax Rules, 1962. Infrastructure charge of Rs. 1.81 Crore has been recovered by H.O. as per decision taken by Managing Committee. Rajasthani Sammelan (H.O.) has recovered common expenses of Rs.63.48 lakhs incurred by it on the basis of 5. space occupied and revenue earned. Same has been shown as expenses under respective head. Excess of income over expenditure of earlier year has been transferred to Income & Expenditure account of HO. ĩ 7. Figures of previous year have been regrouped, reclassified and rearranged, wherever necessary, to confirm to the figures of current year. FOR RAJASTHANI SAMMELAN EDUCATION Per our Annexed Report TRUST Shankarlal Jain & Associates LLP tered Accountants President : Trustee I ... Agrawal 12, ENGINEER BUILDING. Partner 265, PRINCESS STREET Hon.Secret ....no.72184 WUMBAI-400 002. MUMBAI Treasurer : TE: 29.04.2017 1 1 X 5

EDE Der LAND

# GHANSHYAMDAS SARAF COLLEGE

# INCOME & EXPENDITURE ACCOUNT FOR THE YEAR ENDED ON 31st MARCH, 2018

EXPENDITURE	SCH	31.03.2018	31.03.2017	INCOME	SCH	31.03.2018	31.03.2017
Expenditure on Objects - Education	в	47,606,732	46,511,776	Education Receipts	A	15,859,028	15,292,777
Establishment Expenses	с	6,111,306	5,687,207	Miscellaneous Income		39,420	-
nfrastructure Charges		7,300,000	6,952,000	Grants from Govt of Maharashtra Salary Grant		36,038,911	37,563,861
Depreciation		398,512	304,071	Other Grants		~	3,776,600
Sundry Balance W/off		*	110,340	Interest on savings Bank A/c on Fixed Deposits		9,019 203,779	14,184 219,834
				Sundry Balance W/back		301,028	34,819
				Excess of Expenditure over Income		8,965,364	2,663,319
TOTAL		61,416,550	59,565,394	TOTAL		61,416,550	59,565,394

SCH - 'D'- Significant Accounting policies and notes to Accounts annexed herein

8 6 6 6 6 6 6 6 6 6 6

For RAJASTHANI SAMMELAN EDUCATION TRUST As Per Our Annexed Report Shankarlal Jain & Associates LLP **Chartered** Accountants Treasurer President Hon.Secretary Trustee S.L.Agrav Partner 12, ENGINEER BUILDING 265, PRINCESS STREET, Mumbai M.No.72 Date : 11.06.2018 UMBAL-400 002. ISALAD (WEST)

#### RAJASTHANI SAMMELAN EDUCATION TRUST

#### GHANSHYAMDAS SARAF COLLEGE

#### SCHEDULES FORMING PART OF THE BALANCE SHEET AS ON 31st MARCH. 2018

EDUCATION RECEIPTS - Schedule - A	31.03.2018	31.03.2017
Admission Forms Fees	965,200	1,007,700
Admission Processing Fees	499,400	507,400
Tution Fees	4,041,400	4,082,200
Other Fees	10101010020200	
Alunini Membership Fees	62,425	63,425
Computer Fees ( Unaided Subject )	139,400	170,000
Development Fees	1,248,500	1,268,500
Direct & Indirect Unaided Subjects Fees	247,200	246,900
Examination Fees	4,289,270	2,736,750
Gymkhana Fees	1,141,900	1,014,800
Identity Cards	124,850	126,850
Library Fees	499,400	507,400
Magazine Fees	249,700	253,700
Marksheet Fees	167,300	130,228
Other Fees	525,596	1,120,680
Utility Fees	624,250	634,250
Extra Curricular Activity	638,560	706,500
National Conferences Income		360,000
Admission Cancelled Charges	117,297	81,896
Miscellaneous Fees	277,380	273,598
SUM E	15,859,028	15,292,777
Constanting and	))) III	JUL UNIN & A
Carl Anna Mark Mark	J	NUMBAI-40
A LOS COMPANY OF A BOARD		SI MUMBAU-40
and and and the		ANTERED AC
1940 (QUAL) (1 800 2 0		

C

6.1

# RAJASTHANI SAMMELAN EDUCATION TRUST GHANSHYAMDAS SARAF COLLEGE

	31.03.2018	31.03.2017
XPENSES ON EDUCATION - Schedule - B	31.03.2010	/
	E. ma	476,781
dmission Forms & Prospectus	548,464	(22,500
filiation Fees	182,500	325,092
tudent expenses v	749,237	25,370
-Connectivity Expenses	25;180	
Venis Expenses	709,529	558,041
unction Expenses	(113,825	127,357
xamination Expenses	1.412,845	689,644
curricular Activity	130,267	154,516
ionoranum to Guest Lecturers on Class #		70,555
Membership Fees	20,950	25,775
Magazine Exn	670,000	247,970
NSS and NCC Expenses	(56.924	34,393
Professional Fees (Visiting Feed lies)	630,501	606,410
1 1960 E.M.	-31-170	25,499
Selary & Allowances ( Non Teaching Ctall )	5,738,404	6,294,327
Coner & Allowances ( Teaching Claff )	31,578,035	30,717,933
Condity & Allowances ( Temporany Staff )	5.602.674	5,716,712
CPO IS O GVITIKDADA	504.927	391,901
UGC Remedial / Workshop / Seminar Exp.	1.500	1,000
1/17/19		
4687619	47,606,732	46,511,776
ESTABLISHMENT EXPENSES - Schedule - C	31.03.2018	31.03.2017
Advertisement Expenses	14,017 1308 704	587,969

408,704

151,734

3,051

23.894

249,267

18,669

70,949

17.021

37,613

12,141

253,591

,222,940

1,051,565

251,571

568,990

124,370

406,257

171,694

6,111,305

68,287

86,198

151,803

76,875

10,895

1,033

23,735

18,830

37,609

63,094

982,762

34,203

24,651

297,578

586,591

67,137

1,067,463

241,102

879,356

74,755

37,631

75,021

250,997

247,920

ONANOTI LANDAGE C	2018
SCHEDULES FORMING PART OF THE BALANCE SHEET	AS ON 31St MARCH, 2010
SCHEDULES FORMING PART OF THE BALANCE SHEET	



Bank Charges ~

Bank OD Interest

Computer Expenses

Internet Expenses

Finance Charges .

News Paper

Postage

Electricity Expenses

Printing & Stationery

Staff Welfare Expenses

Housekeeping Charges

Repairs & Maintenance

Security Charges.

Software Expenses

Telephone Charges

Website Expenses

Mis. Expenses

Car Valet Parking Charges w

Conveyance & Traveling Expenses.

Professional / Consultancy Fees





#### GHANSHYAMDAS SARAF COLLEGE

#### - "D" - NOTES TO ACCOUNTS: SCH

- 1. Method of Accounting and Revenue Recognition :
  - The accounts have been prepared on accrual basis, subject to the following; a) Students fees received for the academic year i.e. June to May have been accounted as income of the
    - financial year, as per past practice.
    - b) The liability in respect of gratuity, bonus and leave encashment payable to staff is accounted on payment basis. Liability on the basis of acturial as prescribed in AS-15 issued by ICAI is unascertained.

- a) Fixed Assets are generally stated at cost of acquisition, less the grants received and accumulated depreciation.
- UGC grant of Rs.NILreceived during the year (upto previous year Rs.10.51 lakhs). bì-
- Depreciation : 3.

5.

Depreciation on fixed assets have been provided on written down value at the rates prescribed under the Income Tax Rules, 1962.

Excess of expenditure over income of earlier year has been transferred to Income & Expenditure account of HO.

- Infrastructure charge of Rs.73 Lakhs has beenrecovered by H.O. as per decision taken by Managing Committee.
- 6. RajasthaniSammelan(H.O.) has recovered common expenses of Rs.27.82lakhsincurred by it, on the basis of space occupied and revenue earned.Same has been shown as expenses under respective head.
- 7. Figures of previous year have been regrouped, reclassified and rearranged, wherever necessary, to confirm to the figures of current year.

As Per our Annexed Report Shankarlal Jain & Associates LLP Chartered Accountants

S.L.Agrawal Partner M.no.72184

MUMBAI DATE : 11.06.2018



FORRAJASTHANI SAMMELAN EDUCATION

TRUST President :

Trustee

Hon.Secretan

Treasurer :



#### INCOME & EXPENDITURE ACCOUNT FOR THE YEAR ENDED ON 31st MARCH, 2018

ENDENDETIDE	SCH	31.03.2018	31.03.2017	INCOME	SCH	31.03.2018	31.3.2017
EXPENDITURE Expenditure on Objects - Education	B	23,342,933	21,656,964	Education Receipts	A	43,846,938	44,170,037
Establishment Expenses	c	4,234,104	4,701,400	Miscellaneous Income		93,049	81,381
Infrastructure Charges		19,058,000 320,456	18,150,000 397,014	Interest Income on savings Bank A/c on Fixed Deposits		10,188 266,658	13,077 203,451
Depreciation		320,430	357,014	Sundry Balance written back		468,254	68,311
				Excess of Expenditure over Income		2,270,405	369,121
TOTAL		46,955,492	44,905,378	TOTAL		46,955,492	44,905,378

SCH - 'D'- Significant Accounting policies and notes to Accounts annexed herein

S.L.Agrawa

M.No.72184

Partner

#### For RAJASTHANI SAMMELAN EDUCATION TRUST

As Per Our Annexed Report Shankarlal Jain & Associates LLP **Chartered Accountants** 

Mumbai Date : 11.06.2018

JAIN 8 Julan 12. ENGINEER BUILDING 265, PRINCESS STREET MUMBAI-409 002. AGENTINETSI 0.515.0.3900.0

President

Hon.Secretary

Treasurer

asurer

Trustee

# SCHEDULES FORMING PART OF THE BALANCE SHEET AS ON 31st MARCH, 2018

THEATION DECENTS Schodula	31.03.2018	31.03.2017
DUCATION RECEIPTS - Schedule - A		C 2.3 C C D C C C C C C C C C C C C C C C C
Admission Forms Fees	151,100	151,300
Charles and a second	505,040	503,540
Admission Processing Fees	2,784,500	2,846,500
Computer Fees	581,940	742,145
Extra Curricular Activities Fees	24,938,000	25,249,000
Tution Fees	24.000.444	
Other Fees	59,625	59,225
Alunini Membership Fees	1,192,500	1,184,500
Development Fees	5,760,140	4,261,450
Examination Fees	810,900	947,600
Gymkhana Fees	119,250	118,450
Identity Cards	304,720	204,500
Industrial Visit Fees	2,923,000	2,867,000
Laboratory Fees	1,592,800	1,583,800
Library Fees	238,500	236,900
Magazine Fees	272,908	313,185
Project Fees	212,000	213,675
Registration Fees	596,250	593,690
Utility Fees	132,969	1,499,100
Mis.Receipt	340,426	224,592
Admission Cancelled Charges	542,370	369,885
Other Fees	016,310	
AMELAM	43,846,938	44,170,037
LILLI HOURANDA HEAD		MUMBAL400 002
and an annual annual and an		

 $C\overline{F}$ 

1.14

U.

0

0

601

1

5.7

£.,

1. -X - :

š.....

# SCHEDULES FORMING PART OF THE BALANCE SHEET AS ON 31ST MARCH, 2018

3,780,383 10,948 223,535 15,000 1,566,250 17,584,396 17,584,396 17,584,396 23,342,933	535,530 2,318,621 24,183 372,192 31,000 101,129 1,565,815 214,500 16,212,468 181,506
10,948 223,535 15,000 1,566,250 17,584,396 17,584,396	2,318,621 24,183 372,192 31,000 101,129 1,665,815 214,500 16,212,488 181,506
10,948 223,535 15,000 1,566,250 17,584,396 17,584,396	24,183 372,192 31,000 101,129 1,565,815 214,500 16,212,488 181,506
223,535 15,000 1,566,250 17,584,396 192,421	372,192 31,000 101,129 1,585,815 214,500 16,212,488 181,506
15,000 1,566,250 17,584,396 192,421	31,000 101,129 1,665,615 214,500 16,212,488 181,506
1.566,250 17,584,396 192,421	31,000 101,129 1,665,615 214,500 16,212,488 181,506
17,584,396	101,129 1,665,815 214,500 16,212,488 181,506
17,584,396	1,685,815 214,500 16,212,488 181,506
17,584,396	214,500 16,212,488 181,506
152,421	16,212,488 181,506
152,421	181,506
and the second s	0.5250.03
23,342,933	
	21,656,964
457 785	754 947
222 806	751,247
	217,834
	4,728
the second se	22,858
	53,356
	299,371
	6,706
	108,339
	925,262
	128,907
	37,609
and the second sec	41,05
	67,73
455,459	676,073
221,950	238,438
45,220	29,32
	108,22
158,024	211,82
465,643	711,22
	23,65
-24,370	37,63
4,234,104	4,701,40
	45,220 458,024 465,643 45,583

1.1

1.1

х.

1

SCH - "D"

# GHANSHYAMDAS SARAF COLLEGE - SELF -FINANCE

#### SCH - "D" - NOTES TO ACCOUNTS:

1. Method of Accounting and Revenue Recognition :

The accounts have been prepared on accrual basis, subject to the following;

- a) Students fees received for the academic year i.e. June to May have been accounted as income of the financial year, as per past practice.
- b) The liability in respect of gratuity, bonus and leave encashment payable to staff is accounted on payment basis. Liability on the basis of acturial as prescribed in AS-15 issued by ICAI is unascertained.
- 2. Fixed Assets :

Fixed Assets are generally stated at cost of acquisition, less accumulated depreciation.

3. Depreciation :

Depreciation on fixed assets have been provided on written down value at the rates prescribed under the Income Tax Rules, 1962.

- Infrastructure charge of Rs. 1.91Crore has beenrecovered by H.O. as per decision taken by Managing Committee.
- RajasthaniSammelan(H.O.) has recovered common expenses of Rs.56.62 lakhs incurred by it on the basis of space occupied and revenue earned. Same has been shown as expenses under respective head.
- 6. Excess of expenditure over income of earlier year has been transferred to Income & Expenditure account of HO.
- Figures of previous year have been regrouped, reclassified and rearranged, wherever necessary, to confirm to the figures of current year.

As Per our Annexed Report Shankarlal Jain & Associates LLP Chartered Accountants

S.L.Agrawal Partner

M.no.72184

MUMBAI DATE: 11.06.2018



FORRAJASTHANI SAMMELAN EDUCATION TRUST

President :

Trustee

Hon.Secreta

Treasurer:





#### RAJASTHANI SAMMELAN EDUCATION TRUST GHANSHYAMDAS SARAF COLLEGE (COMMERCE)

INCOME & EXPENDITURE ACCOUNT FOR THE YEAR ENDED ON 31st MARCH, 2019

EXPENDITURE	SCH	31.03,2019	05.02 1010	INCOME	SCH	31.03.2019	31.03.2018
Expenditure on Objects - Education	в	4,94,25,392	4,76,06,732	Education Receipts	A	1,65,20,637	1,58,59,028
Establishment Expenses	c	76,11,929	61,11,306	Miscellaneous Income		81,701	39,420
Infrastructure Charges		40,00,000	73,00,000	Grants from Govt of Maharashtra Salary Grant		3,56,11,634	3,60,38,911
Depreciation	/	5,50,639	3,98,512	Interest on savings Bank A/c on Fixed Deposits		34,634 1,94,690	9,019 2,03,779
				Sundry Balance W/back	11	3,71,185	3,01,028
				Excess of Expenditure over Income		87,73,479	89,65,364
TOTAL		6,15,87,961	6,14,16,550	TOTAL		6,15,87,961	6,14,16,550

SCH - 'D'- Significant Accounting policies and notes to Accounts annexed herein

For RAJASTHANI SAMMELAN EDUCATION TRUST As Per Our Annexed Report Shankarlal Jain & Associates LLP **Chartered** Accountants 400 Hon.Secretary 1 reasurer President Trustee S.L.Agrawal a Partner Mumbai M.No.72184 Date : 22.07.2019 ENGINEER BUILDING, 265, PRINCEPS STREET, MUMBAL-403 U02. RTERED ACCO NAR NES

#### RAJASTHANI SAMMELAN EDUCATION TRUST

## GHANSHYAMDAS SARAF COLLEGE (COMMERCE)

## SCHEDULES FORMING PART OF THE BALANCE SHEET AS ON 31st MARCH, 2019

EDUCATION RECEIPTS - Schedule - A	31.03.2019	31.03.2018
Admission Forms Fees	9,75,900	9,65,200
	4,92,800	4,99,400
Admission Processing Fees	39,68,003	40,41,400
Tution Fees	00,001000	0.0104-02-02-0
Other Fees	61,600	62,425
Alunini Membership Fees		02,020
Convocation Fees	1,91,750	1,39,400
Computer Fees ( Unaided Subject )	1,54,700	
Development Fees	12,32,000	12,48,500
Direct & Indirect Unaided Subjects Fees	2,30,100	2,47,200
Examination Fees	53,18,110	42,89,270
Gymkhana Fees	9,85,600	11,41,900
Identity Cards	1,24,900	1,24,850
Library Fees	4,92,800	4,99,400
Magezine Fees	2,48,400	2,49,700
Marksheet Fees	1,80,750	1,67,300
Other Fees	2,08,843	5,25,598
	6,16,000	6,24,250
Utility Fees	6,21,000	6,38,560
Extra Curricular Activity	98,572	1,17,29
Admission Cancelled Charges	3,20,809	2,77,380
Miscellaneous Fees	3,20,609	2,77,50
	1.65.20.637	1,58,59,02






#### RAJASTHANI SAMMELAN EDUCATION TRUST GHANSHYAMDAS SARAF COLLEGE (COMMERCE)

# SCHEDULES FORMING PART OF THE BALANCE SHEET AS ON 31st MARCH, 2019

EXPENSES ON EDUCATION - Schedule - B	31.03.2019	31.03.2018
Admission Forms & Prospectus	5,18,358	5,48,464
Affiliation Fees	247,500	1,82,500
Student expenses,	38,558	1,49,237
E-Connectivity Expenses	24,970	25,180
Events Expenses	74,825	7,09,529
Function Expenses	65,443	1,13,825
Examination Expenses	37,74,250	14,12,645
Edra Curricular Activity		1,30,267
Membership Fees	2,12,001	20,950
Magazine Exp	6,850	1,70,000
NSS and NCC Expenses	1,96,875	56,924
Professional Fees (Visiting Faculties)	21,348	6,30,501
Prize Exp.	4,40,323	17 T 102 T 102 C 10
Salary & Allowances ( Non Teaching Staff )	38,665	31,170
Salary & Allowances (Teaching Staff)	57,23,005	57,38,404
Salary & Allowances (Temporary Staff)	3,01,40,476	3,15,78,035
Sports & Gymkhana	67,85,950	56,02,674
OGC Remedial / Workshop / Seminar Exp.	4,15,967	5,04,927
voo neneulari voorkanop / Seminar Exp.		1,500
	4,94,25,392	4,76,06,732

ESTABLISHMENT EXPENSES - Schedule - G	31.03.2019	31.03.2018
Advertisement Expenses	4,23,608	5,74,017
Internal Audit Fees	70,193	1,08,704
Bank Charges	75,888	51,734
Conveyance & Travelling Expenses	10,158	23,894
Computer Expenses	2,20,379	2,49,267
Car Valst Parking Charges	114,707	15,669
Interest on Bank Loan & OD	21,52,877	3,051
Internet Expenses	29,689	70,949
Finance Charges	39,855	7,021
Electricity Expenses	13,51,250	11.51,803
News Paper	(39,544	37,613
Postage & Courier	15,689	12,141
Printing & Stationery	3,38,334	2,53,591
Professional / Consultancy Fees	1,63,920	12,22,940
Staff Welfare Expenses	12,957	86,198
Housekeeping Charges	11,87,682	10,51,565
Repairs & Maintenance	5,95,467	2,51,571
Security Charges	4,82,554	5,68,990
Software Expenses	56,935	58,267
Telephone Charges	28,886	34,370
Mis. Expenses	1,55,242	1,06,257
Website Expenses	1,46,115	1,71,694
	76,11,929	61,11,306



3

30

3

3

2

3

いいのの

-

-

-



BLOCK

	1	/	GHANSHYAMDAS SARAF COLLEGE	- COMMERCE
	/H-"	D" -	- NOTES TO ACCOUNTS:	
,	140.000	Meth	thod of Accounting and Revenue Recognition : e accounts have been prepared on accrual basis, subject to the Students fees received for the academic year i.e. June to	following; May have been accounted as income of the
D		f	financial year, as per past practice.	
) )		b) 1	The liability in respect of gratuity, bonus and leave encashn basis. Liability on the basis of acturial as prescribed in AS-15 i	nent payable to staff is accounted on payment ssued by ICAI is unascertained.
2	2. a)	Fixe Fixe	ed Assets : ed Assets are generally stated at cost of acquisition, less the gr	rants received and accumulated depreciation.
0	b)	UGC	GC grant of Rs.NIL received during the year (upto previous year	Rs.10.51 lakhs).
2	3.	Dep	epreciation : epreciation on fixed assets have been provided on written come Tax Rules, 1962.	
3	C <sub>4</sub>		xcess of expenditure over income of earlier year has been trans	
5	5.	Infr	nfrastructure charge of Rs.40 Lakhs has been recovered by H.O.	as per decision taken by Managing Committee.
	6.	Raj on	ajasthani Sammelan Education Trust (H.O.) has recovered con in the basis of space occupied and revenue earned. Same has b	nmon expenses of Rs.28.21 lakhs incurred by it, een shown as expenses under respective head.
30			nterest on term loan from Bank of Rs.21.53 lakhs has been deb	
2 3	5	. Fig	Figures of previous year have been regrouped, reclassified and the figures of current year.	
000	Shan	karla	ur Annexed Report Ial Jain & Associates LLP ed Accountants	FOR RAJASTHANI SAMMELAN EDUCATION TRUST
0 6		L	12, ENGINEER AUILDING, 205, PRINCESS STREET.	Trustee :
6 B	Parte	ner o.721	WILL WUMBAI-400 002.	Hon.Secretary:
-		MBAI E: 2	Al 22.07.2019	Treasurer :
	, ,	a.	E Contraction of the second	CONCUMPTION OF
	)		State tone State	
-3	2		ALLEY OF MAILS & COM	
	2			. (i)
	2			
	•			
17.	3			

13

Con S

1

#### INCOME & EXPENDITURE ACCOUNT FOR THE YEAR ENDED ON 31st MARCH, 2019

EXPENDITURE	SCH	31.03.2019	31.03.2018	INCOME	SCH	31.03.2019	31.3.2018
Expenditure on Objects - Education	в	2,70,04,462	2,51,94,071	Education Receipts	A	4,57,00,887	4,52,94,718
Establishment Expenses	c	59,38,575	38,30,746	Miscellaneous Income		1,36,809	93,049
Infrastructure Charges		61,00,000 3,59,991	1,90,58,000 3,20,456	Interest Income on savings Bank A/c on Fixed Deposits		18,704 1,61,376	10,188 2,66,658
Excess of Income over Expenditure		72,45,798		Sundry Balance written back		6,31,050	4,68,254
				Excess of Expenditure over Income			22,70,405
TOTAL		4,66,48,826	4,84,03,272	TOTAL		4,66,48,826	4,84,03,272

SCH - 'D'- Significant Accounting policies and notes to Accounts annexed herein

As Per Our Annexed Report Shankarlal Jain & Associates LLP **Chartered** Accountants



101650 (VIEST) 100550-400654

A 1 4 4

Mumbai

Date : 22.07.2019



#### For RAJASTHANI SAMMELAN EDUCATION TRUST

autorat & President

9-

Treasurer

Surer

Trustee

Hon.Secretary

# SCHEDULES FORMING PART OF THE BALANCE SHEET AS ON 31st MARCH, 2019

EDUCATION RECEIPTS - Schedule - A	31.03.2019	31.03.2018
		1,51,100
Admission Forms Fees	1,49,100	
Admission Processing Fees	5,06,296	5,05,040
Computer Fees	28,05,000	27,84,500
Extra Curricular Activities Fees	7,10,800	5,81,940
Tution Fees	2,58,01,725	2,49,38,000
Other Fees	1 000000/CCh	
Alunini Membership Fees	59,700	59,625
Convocation Fees	1,61,250	
Development Fees	11,92,000	11,92,500
Examination Fees	55,29,476	63,03,010
Gymkhana Fees	8,45,290	8,10,900
Identity Cards	1,22,100	1,19,250
Industrial Visit Fees	17,91,650	17,52,500
Laboratory Fees	28,81,000	29,23,000
Library Fees	16,36,900	15,92,800
Magazine Fees	2,38,800	2,38,500
Project Fees	3,19,860	2,72,908
Utility Fees	5,97,000	5,96,250
Mis.Receipt	1,26,167	1,32,469
Admission Cancelled Charges	2,26,773	3,40,428
<u>.</u>	4,57,00,887	4,52,94,718







# SCHEDULES FORMING PART OF THE BALANCE SHEET AS ON 31ST MARCH, 2019

D

D

D

1 1

-

-3-

-4

EXPENSES ON EDUCATION - Schedule - B	31.03.2019	31.03.2018
EXPENSES ON EDGCATION - COMPLETE		Dal 1
Affiliation Fees	1,00,000	
Examination Expenses	37,39,558	37,80,383
	1,36,201	10,948
Extra Curricular Activities	3,35,900	2,23,535
Event / Function Expenses	15, 16, 543	14,47,780
Industrial Trip Expenses	5,14,490	4,03,358
Contractual Staff Exp.	Contraction of the second	15,000
Honorarium to Guest Lecturers	16,80,710	15,66,250
Professional Fees (Visiting Faculties)	1,88,25,578	1,75,84,396
Salary & Allowances	1,55,484	1,62,421
Student Expenses	1,00,404	32.4
	2,70,04,462	2,51,94,071
ESTABLISHMENT EXPENSES - Schedule - C		
171 M 1911 M 1911	4,41,385	5,57,785
Advertisement Expenses	2,06,950	2,22,806
Internal Audit Fees	90,884	46,115
Bank Charges	200100000000000000	11,345
Interest on Bank Loan & Overdraft	21,52,877	42,494
Car Valet Parking Expenses	43,361	3,97,547
Cômputer Expenses	2,45,903	6,521
Conveyance Expenses	4,204	9,94,423
Electricity Expenses	12,01,820	18,499
Finance Charges	72,771	10,434
Houskeeping Expenses	47,465	70,949
Internet Charges	29,689	44,431
News Paper	35,155	
Postage & Courier	46,194	27,572
Professional & Consultancy Exp.	2,60,690	4,55,459
Printing & Stationery	3,93,610	2,21,950
Staff Refreshment Expenses	24,544	45,220
Software Expenses	1,67,862	1,58,024
Website Expenses	4,26,096	4,65,643
Mis. Expenses	18,229	9,593
Telephone Charges	28,886	34,37
	59,38,675	38,30,740





# GHANSHYAMDAS SARAF COLLEGE - SELF - FINANCE

#### "D" - NOTES TO ACCOUNTS: CH

- 1. Method of Accounting and Revenue Recognition : The accounts have been prepared on accrual basis, subject to the following;
  - a) Students fees received for the academic year i.e. June to May have been accounted as income of the financial year, as per past practice.
  - b) The liability in respect of gratuity, bonus and leave encashment payable to staff is accounted on payment basis. Liability on the basis of acturial as prescribed in AS-15 issued by ICAI is unascertained.

#### 2. Fixed Assets :

Fixed Assets are generally stated at cost of acquisition, less accumulated depreciation.

- Depreciation on fixed assets have been provided on written down value at the rates prescribed under the 3. Depreciation : Income Tax Rules, 1962.
- Infrastructure charge of Rs. 61 lakhs has been recovered by H.O. as per decision taken by Managing Committee.
- Rajasthani Sammelan Education Trust (H.O.) has recovered common expenses of Rs.58.63 lakhs incurred by it on the basis of space occupied and revenue earned. Same has been shown as expenses under respective head. 5.
- Excess of expenditure over income of earlier year has been transferred to Income & Expenditure account of HO.
- Interest on term loan from Bank of Rs.21.53 lakhs has been debited on basic of actual utilization of fund.
- 8. Figures of previous year have been regrouped, reclassified and rearranged, wherever necessary, to confirm to the figures of current year.

As Per our Annexed Report ankarlal Jain & Associates LLP Chartered Accountants

S.L.Agrawal

Partner M.no.72184

D

D

Ð

3

- MUMBAI
- DATE: 22,07.2019



## FOR RAJASTHANI SAMMELAN EDUCATION

TRUST President :

Trustee

Hon.Secretar

Treasurer :

## RAJASTHANI SAMMELAN EDUCATION TRUST GHANSHYAMDAS SARAF COLLEGE (COMMERCE)

# INCOME & EXPENDITURE ACCOUNT FOR THE YEAR ENDED ON 31st MARCH, 2020

EXPENDITURE	SCH	31.03.2020	31.03.2019	INCOME	SCH	31.03.2020	31.03.2019
xpenditure on Objects - Education	в	4,85,71,104	4,94,25,392	Education Receipts	A	1,77,38,098	1,65,20,633
stablishment Expenses	c	87,93,669	76,11,929	Miscellaneous Income	1 STOR	59,523	81,70
nfrastructure Charges		40,00,000	40,00,000	Grants from Govt of Maharashtra			
Depreciation	1	5,21,173	5,50,639	Salary Grant		3,23,51,779	3,56,11,634
				Interest on savings Bank A/c on Fixed Deposits		29,863 2,04,811	34,634 1.94,690
				Sundry Balance W/back		3,61,856	3,71,18
				Excess of Expenditure over Income		1,11,40,016	87,73,479
FOTAL SCH - 'D'- Significant Accounting policie		6,18,85,946	6,15,87,961	TOTAL	-	6,18,85,946	6,15,87,961

As Per\_Our Annexed Report For RAJASTHANI SAMMELAN EDUCATION TRUST Shankarlaf Jain & Associates LLP Chartered Accountants President -S.L.Agrana Trustee Hon.Secretary Partner M.No.72184 NALAD (WEST) HUMBAL-400064

Treasurer

Mumbai Date : 29.08.2020

EYDENDITUR

## RAJASTHANI SAMMELAN EDUCATION TRUST

#### GHANSHYAMDAS SARAF COLLEGE (COMMERCE)

#### SCHEDULES FORMING PART OF THE BALANCE SHEET AS ON 31st MARCH, 2020

EDUCATION RECEIPTS - Schedule - A	31.03.2020	31.03.2019
Admission Forms Fees	8,79,400	9,75,900
Admission Processing Fees	5,05,135	4,92,800
Tution Fees	40,92,600	39,68,003
Other Fees	Thermony	
Alunini Membership Fees	63,200	61,600
Computer Fees ( Unaided Subject )	1,07,100	1,54,700
Development Fees	12,64,000	12,32,000
Examination Fees	60,02,654	53, 18, 110
Gymkhana Fees	10,11,200	9,85,600
Identity Cards	1,29,800	1,24,900
Library Fees	5,05,600	4,92,800
Magazine Fees	2,52,800	2,46,400
Other Fees	10,55,291	8,11,443
Utility Fees	6.32,000	6,16,000
Extra Curricular Activity	6,32,000	6,21,000
Admission Cancelled Charges	72,240	98,572
Miscellaneous Fees	5,33,078	3,20,809
	1,77,38,098	1,65,20,637



JUDITRAG

)

9

3

Э

Э

Э

3

)

)

)

3

)

#### RAJASTHANI SAMMELAN EDUCATION TRUST GHANSHYAMDAS SARAF COLLEGE (COMMERCE)

## SCHEDULES FORMING PART OF THE BALANCE SHEET AS ON 31st MARCH, 2020

EXPENSES ON EDUCATION - Schedule - B	31.03.2020	31.03.2019
Admission Forms & Prospectus	8,31,673	5,18,386
Affiliation Fees	47,000	47,500
Student Expenses	4.17.734	1,38,558
E-Connectivity Expenses		24,970
Events Expenses	13,28,165	8,74,825
Function Expenses	68,896	65,443
Examination Expenses	46,17,966	37,74,250
Extra Curricular Activity	74 733	2,12,001
Membership Fees	48,900	6,850
Magazine Exp	1,88,344	1,96,875
NSS and NCC Expenses	71.075	21,348
Professional Fees (Visiting Faculties)	1.35.940	4,40,323
Prize Exp.	- Alexandre	38,665
Salary & Allowances ( Non Teaching Staff )	60,45,256	57,23,005
Salary & Allowances ( Teaching Staff )	2,65,17,671	3,01,40,476
Salary & Allowances ( Temporary Staff )-c	61,13,675	67,85,950
Sports & Gymkhana	· ·	4,15,967
Other Expenses related to Education	63,076	64
	4,85,71,104	4,94,25,392
FREADLIGUENT EVDENCES BALADIA A	31.03.2020	31.03.2019
ESTABLISHMENT EXPENSES - Schedule - C	31.03.2020	31.03.4013
Advarding much Evidences	3,45,358	4,23,608
Advertisement Expenses Internal Audit Fees	79,439	70,193
internal Audit Feea	1 35 369	75 888

) 👩

3

)

7

Advertisement Expenses	3,45,358	4,23,608
Internal Audit Fees	79,439	70,193
Bank Charges	1,35,268	75,888
Cooveyance & Travelling Expenses	23,208	10,158
Computer Expenses	2,17,712	2,20,379
Car Valet Parking Charges	18,438	14,707
Interest on Bank Loan & OD	21,28,919	21,52,877
Unternet Expenses	18,396	29,689
Finance Charges	38,347	39,855
Electricity Expenses	13,59,234	13,51,250
News Paper	35,952	39,544
Postage & Courier	24,250	15,689
Printing & Stationery	4,39,703	3,38,334
Professional / Consultancy Fees	6,98,729	1,63,920
Staff Welfere Expenses	53,924	12,957
Tousekeeping Charges	10,32,382	11,87,682
. Repairs & Maintenance	11,27,408	5,95,467
Security Charges	4,26,757	4,82,554
Boftware Expenses	2,35,545	56,935
Telephone Charges	31,851	28,886
Mis. Expenses	1,15,082	1,55,242
Website Expenses	2,07,767	1,46,115
The second se	87,93,669	76,11,929



## GHANSHYAMDAS SARAF COLLEGE - COMMERCE

#### SCH - "D" - NOTES TO ACCOUNTS:

- 1. Method of Accounting and Revenue Recognition :
  - The accounts have been prepared on accrual basis, subject to the following;
  - a) Students fees received for the academic year i.e. June to May have been accounted as income of the financial year, as per past practice.
  - b) The liability in respect of gratuity, bonus and leave encashment payable to staff is accounted on payment basis. Liability on the basis of acturial as prescribed in AS-15 issued by ICAI is unascertained.
- 2. Fixed Assets : Fixed Assets are generally stated at cost of acquisition, less the grants received and accumulated depreciation.
- 3. Depreciation : Depreciation on fixed assets have been provided on written down value at the rates prescribed under the Income Tax Rules, 1962.
- 4. Excess of expenditure over income of earlier year has been transferred to income & Expenditure account of HO.
- Infrastructure charge of Rs.40 Lakhs has been recovered by H.O. as per decision taken by Managing Committee. 5.
- 6. Rajasthani Sammelan Education Trust (H.O.) has recovered common expenses of Rs.31.85 lakhs incurred by it, on the basis of space occupied and revenue earned. Same has been shown as expenses under respective head.
- Interest on term loan from Bank of Rs.21.29 lakhs has been debited on basic of actual utilization of fund. 7.
- 8. Figures of previous year have been regrouped, reclassified and rearranged, wherever necessary, to confirm to the figures of current year.

As Per our Annexed Report Shankarla Jain & Associates LLP Chartered Accountants KHULLEAD-400-002 S.L.Agrawa Partner M.no.72184 MUMBAI DATE: 29.08.2020

FOR RAJASTHANI SAMMELAN EDUCATION TRUST

President :

Trustee

Hon.Secret

Treasure



## INCOME & EXPENDITURE ACCOUNT FOR THE YEAR ENDED ON 31st MARCH, 2020

SCH	31.03.2020	31.03.2019	INCOME	SCH	31.03.2020	31.3.2019
8	2,85,27,845	2,70,04,462	Education Receipts	A	4,62,67,456	4,57,00,887
c	62,47,921	59,38,575	Miscellaneous Income		1,70,936	1,35,809
	61,00,000	61;00,000	Interest Income		11,722	18,704
4	2,94,923	3,59,991	on Fixed Deposits		1,83,264	1,61,376
	60,30,601	72,45,798	Sundry Balance written back		5,67,912	6,31,050
	4,72,01,290	4 55 48 825	TOTAL		4,72,01,290	4,66,48,82
		B 2,85,27,845 C 62,47,921 61,00,000 2,94,923 60,30,601	B 2,85,27,845 2,70,04,462 C 62,47,921 59,38,575 61,00,000 61;00,000 2,94,923 3,59,991 60,30,601 72,45,798	Sch         31.03.2010         91.03.2010           B         2,85,27,845         2,70,04,462         Education Receipts           C         62,47,921         59,38,575         Miscellaneous Income           61,00,000         61:00,000         Interest Income on savings Bank A/c on Fixed Deposits           60,30,601         72,45,798         Sundry Balance written back	SCH         31.03.2020         31.03.2019         Interme           B         2,85,27,845         2,70,04,462         Education Receipts         A           C         62,47,921         59,38,575         Miscellaneous Income         A           61,00,000         61;00,000         Interest Income         on savings Bank A/c         A           2,94,923         3,59,991         on Fixed Deposits         A	SCH         31.03.2020         31.03.2019         INCOME         Or           B         2,85,27,845         2,70,04,462         Education Receipts         A         4,62,67,456           C         62,47,921         59,38,575         Miscellaneous Income         1,70,936           61,00,000         61;00,000         Interest Income         11,722           0         59,38,575         Niscellaneous Income         11,722           0         61,00,000         61;00,000         Interest Income         11,722           0         savings Bank A/c         on Fixed Deposits         1,83,264           60,30,601         72,45,798         Sundry Balapce written back         5,67,912           4,72,01,290         4,72,01,290         4,72,01,290

SCH - 'D'- Significant Accounting policies and notes to Accounts annexed herein

As Per Our Annexed Report Shankarlaf Jan & Associates LLP Chartered Accountants Partner M.No.72184

For RAJASTHANI SAMMELAN EDUCATION TRUST

President

Trustee

Freasurer >Hon.Secretary

1.1

Mumbai Date : 29.08.2020

# SCHEDULES FORMING PART OF THE BALANCE SHEET AS ON 31st MARCH, 2020

EDUCATION RECEIPTS - Schedule - A	31.03.2020	31.03.2019
EDUCATION RECEIPTS - Schedule - A Admission Forms Fees Admission Processing Fees Computer Fees Extra Curricular Activities Fees Tution Fees Other Fees Development Fees Examination Fees Examination Fees Identity Cards Industrial Visit Fees Laboratory Fees Library Fees Magezine Fees	31.03.2020 1,53,350 5,04,435 25,57,500 6,16,125 2,45,00,000 12,32,250 74,81,918 9,85,800 1,23,425 14,98,375 29,12,500 15,80,400 2,46,450 16,24,719	1,49,100 5,06,296 28,05,000 7,10,800 2,58,01,725 11,92,000 55,29,476 8,45,290 1,22,100 17,91,650 28,81,000 16,36,900 2,38,800 12,63,977
Other Mis.Receipt Admission Cancelled Charges	2,50,209	2,26,773
*	4,62,67,456	4,57,00,887

٦

)

3

3

)

3

)

)

Э

Э

)

)

)

)

7

)

)



# RAJASTHANI SAMMELAN EDUCATION TRUST

#### SCHEDULES FORMING PART OF THE BALANCE SHEET AS ON 31ST MARCH, 2020

EXPOSED ON EDUCATION - Schedule - B	31.03.2020	31.03.2019
Affiliation Fees	1,00,000	1,00,000
Examination Expenses	52,48,993	37,39,556
Extra Contcular Activities	2,433	1,36,201
Event / Function Expenses	2,11,956	3,35,900
Industrial Trip Expenses	12,52,550	15,16,543
Controctual Staff Exp	5,28,611	5,14,490
Professional Fees (Visiting Faculties)	12,57,200	16,80,710
Salary & Allowances	1,97,36,962	1,88,25,578
Les	1,89,140	1,55,484
	2,85,27,845	2,70,04,462
ESTABLISHMENT EXPENSES - Schedule - C		
Advertisence of Expenses	4,82,365	4,41,385
Internal Audit Fees	2,06,735	2,06,950
Bank Charges	2,71,922	90,884
Interesi Un Bank Loan & Overdraft	21,28,919	21,52,877
Car Vul of Purjung Expenses	47,984	43,361
cnses	2,37,745	2,45,903
Compganes Expenses	2,335	4,204
Certain Lipenses	12,41,754	12,01,820
pro en Contrata	6,729	72,771
xpenses	16,275	47,465
109	18,396	29,689
Post to Coufer	33,086 50,536	35,155 46,194
Professional & Consultancy Exp.	5,45,807	2,60,690
Printing a Stationery	2,19,628	- 3,93,610
Staff Fatratiment Expenses	34,121	24,544
Software Broanses	1,43,340	1,67,862
W	5,19,972	4,26,096
China and a state of the state	8,421	18,229
Telephone Charges	31,851	28,886
2. si	62,47,921	59,38,575



Э

#### GHANSHYAMDAS SARAF COLLEGE - SELF - FINANCE

#### SCH - "D" - NOTES TO ACCOUNTS:

#### 1. Method of Accounting and Revenue Recognition :

The accounts have been prepared on accrual basis, subject to the following;

- a) Students fees received for the academic year i.e. June to May have been accounted as income of the financial year, as per past practice.
- b) The liability in respect of gratuity, bonus and leave encashment payable to staff is accounted on payment basis. Liability on the basis of acturial as prescribed in AS-15 issued by ICAI is unascertained.

#### 2. Fixed Assets :

Fixed Assets are generally stated at cost of acquisition, less accumulated depreciation.

#### 3. Depreciation :

Depreciation on fixed assets have been provided on written down value at the rates prescribed under the income Tax Rules, 1962.

- 4. Infrastructure charge of Rs. 61 lakhs has been recovered by H.O. as per decision taken by Managing Committee.
- Rajasthani Sammelan Education Trust (H.O.) has recovered common expenses of Rs.62.19 lakhs incurred by it on the basis of space occupied and revenue earned. Same has been shown as expenses under respective head.
- 6. Excess of expenditure over income of earlier year has been transferred to Income & Expenditure account of HO.

7. Interest on term loan from Bank of Rs.21.29 lakhs has been debited on basic of actual utilization of fund.

 Figures of previous year have been regrouped, reclassified and rearranged, wherever necessary, to confirm to the figures of current year.

As Per our Annexed Report Shankarlal Jain & Associates LLP Chartered Accountants

\$50,505-17.50.0M

S.L.Agrawa

M.no.72184

DATE: 29.08.2020

MUMBAI

TRUST President : Trustee Hon.Secreta Treasurer

FOR RAJASTHANI SAMMELAN EDUCATION

